Nonesuch Swivel Lounge Chair

DESIGNED IN 2017

ASSEMBLY NOTES | REV 02





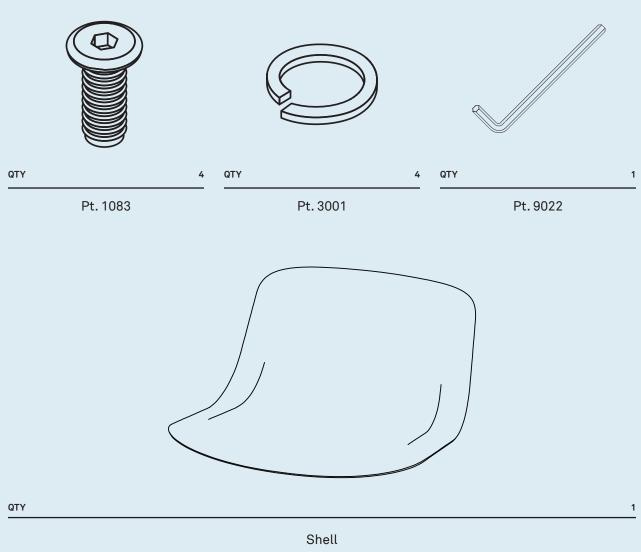
MASSAGE YOUR EYEBALLS.

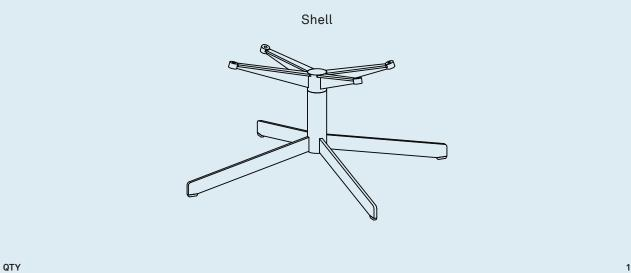
What you see is what you get. Graceful contours of 3D bent ply that stun from all angles. What you can't see is that this lounge is a pleasure to sit in.

NEED A HAND?

Contact us at **service@bludot.com** or **844.425.8368** for assistance.

Parts & Hardware



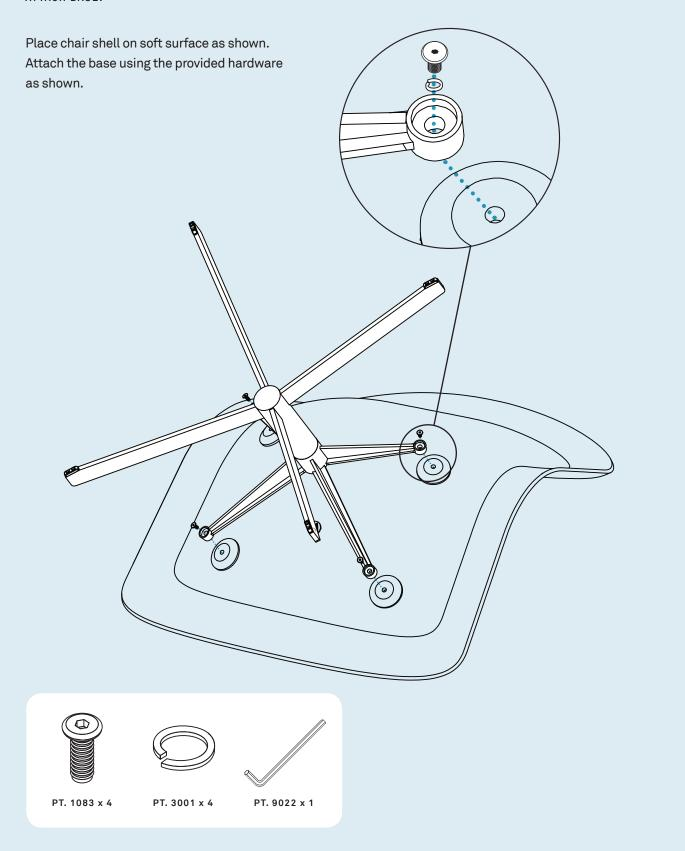


Base

NONESUCH LOUNGE CHAIR

Step 01

ATTACH BASE.



ASSEMBLY NOTES SERVICE@BLUDOT.COM | 2

Additional Information

CLEAN

Vacuum your upholstery regularly. Clean with a slightly damp, soft cloth. To remove dirt and fingerprints, use a quality cleaner formulate for wood furniture. Wipe completely dry with a soft cloth in the direction of the wood grain.

SPILLS

Act quickly with spills. Absorb the spill with a clean white cloth or paper towel. Never rub the surface. Do not use water or other liquids to clean, as they may stain the fabric. Consult a commercial cleaning specialist for removal of stubborn stains.

AVOID

Keep upholstery & felt furniture out of direct sunlight and away from heat sources; excessive exposure to sunlight may fade the color of the upholstery. Avoid placing heavy or sharp objects on the furniture surface for long periods of time; this can cause permanent indentations in the fabric. For snags in the fabric, tuck loose threads into fabric or carefully push to reverse side. Never pull out or cut off loose threads.

